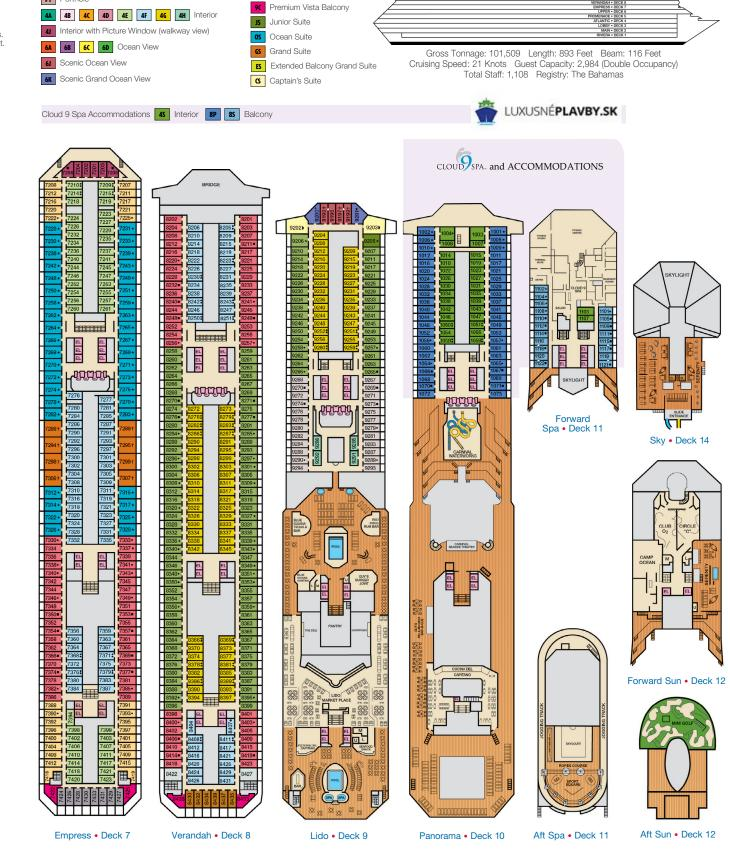
ACCOMMODATIONS SYMBOL LEGEND

- ▲ Twin Bed and Single Sofa Bed
- ★ 2 Twin Beds (convert to King) and Single Sofa Bed
- 2 Twin Beds (convert to King) and 1 Upper Pullman
- 2 Twin Beds (convert to King) and 2 Upper Pullmans ■ 2 Twin Beds (convert to King), Single Sofa Bed and 1 Upper Pullman
- † 2 Twin Beds (convert to King) and Double Sofa Bed
- 2 Twin Beds (convert to King), Double Sofa Bed and 1 Lower Pullman
- ◆ Stateroom with 2 Porthole Windows
- Connecting staterooms (ideal for families and groups of friends)
 - * Twin beds do not convert to a King Bed.
 - U Unisex Wheelchair Accessible Restroom
- 4A 4B 4C 4D 4E 4F 4G Interior staterooms: Beds do not convert to King when both Upper Pullmans in use.
 - 68 Staterooms with obstructed views: 2428, 2429.
- All accommodations are non-smoking.
 - Accessible staterooms are available for guests with disabilities. Please contact Guest Access Services at 1-800-438-6744 ext. 70025 for details, or visit http://www.carnival.com/about-carnival/special-needs.aspx.

CATEGORIES

PT Porthole

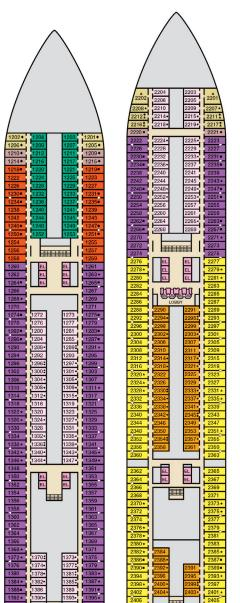
1A Interior Upper/Lower



8A 8B 8C 8D 8E Balcony

9B Premium Balcony

8N Aft-View Extended Balcony

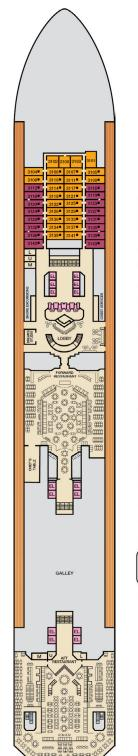


Main • Deck 2

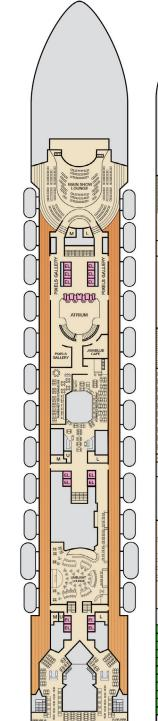
2444

Riviera • Deck 1

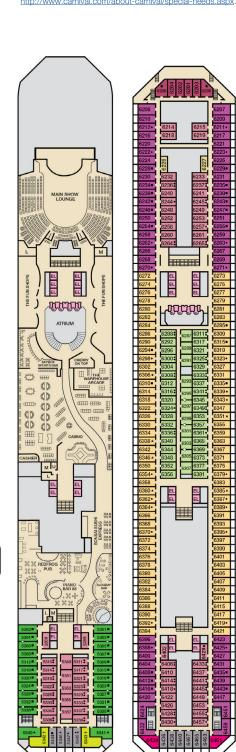
2445



Lobby • Deck 3



Atlantic • Deck 4



Upper • Deck 6

Promenade • Deck 5

CARNIVAL SUNRISE

ACCOMMODATIONS SYMBOL LEGEND

- ▲ Twin Bed and Single Sofa Bed
- ★ 2 Twin Beds (convert to King) and Single Sofa Bed
- 2 Twin Beds (convert to King) and 1 Upper Pullman 2 Twin Beds (convert to King) and 2 Upper Pullmans
- 2 Twin Beds (convert to King), Single Sofa Bed and 1 Upper Pullman
- 2 Twin Beds (convert to King), Double Sofa Bed and
- ◆ Stateroom with 2 Porthole Windows
- Connecting staterooms (ideal for families and groups of friends) * Twin beds do not convert to a King Bed.
- † 2 Twin Beds (convert to King) and Double Sofa Bed

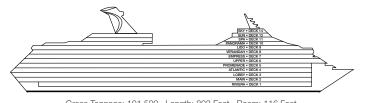
- Unisex Wheelchair Accessible Restroom
- All accommodations are non-smoking.

- --- Accessible Routes including Ramps
- Restrooms, Elevators, Lifts and other Accessible Areas
- Fully Accessible Staterooms (FAC)
- Fully Accessible Staterooms Single Side Approach (FAC-SSA)
- Ambulatory Accessible Staterooms (AAC)

DECK PLANS


Please contact Guest Access Services for specific ship accessibility eatures. You may also visit http://www.carnival.com/about-carnival/special-needs.aspx

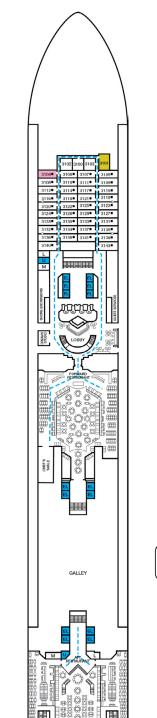
Spa accommodations include private access, special amenities and priority reservations at the Cloud 9 Spa.

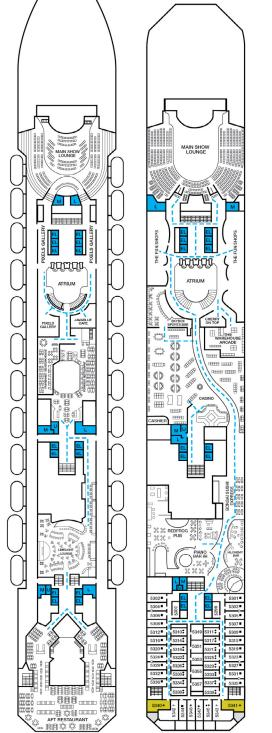



Gross Tonnage: 101,509 Length: 893 Feet Beam: 116 Feet Cruising Speed: 21 Knots Guest Capacity: 2,984 (Double Occupancy) Total Staff: 1,108 Registry: The Bahamas


CLOUD SPA. and ACCOMMODATIONS

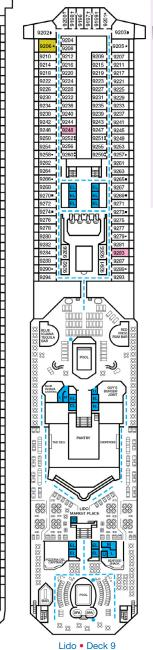


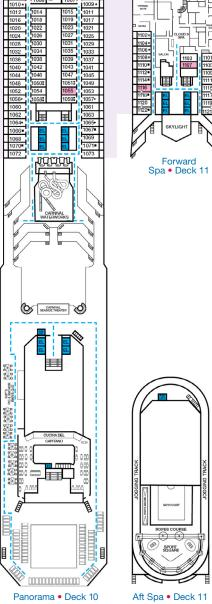


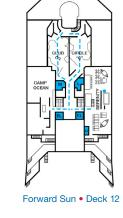




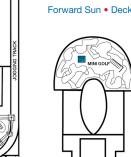




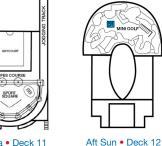




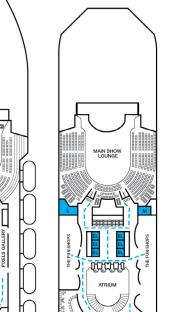
Sky • Deck 14

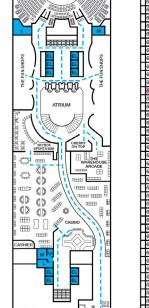


Panorama • Deck 10













Empress • Deck 7

Verandah • Deck 8

Riviera • Deck 1

Main • Deck 2



Atlantic • Deck 4

Promenade • Deck 5